QoS support in unified network architectures: challenges and a possible solution

Assistant Professor Emanuel PUŞCHIŢĂ, Ph. D.



Technical University of Cluj-Napoca Faculty of Electronics, Telecommunication and Information Technology Communications Department

The Eighth Advanced International Conference on Telecommunications, AICT 2012, Stuttgart, Germany, May 27 – June 1, 2012

Contents

Perspective on QoS Resource Management

Existing QoS Support

UMTS (3GPP), WIMAX (IEEE 802.16), WLAN (IEEE 802.11)

QoS support in unified network architecture: challenges

QoS support in unified network architecture: a possible solution

Profile-based QoS support

Evaluation through simulations

Validation through emulation

Conclusions

Limitations and discussions

Perspectives on QoS Resource Management

• <u>QoS - Quality of Service</u>

- ITU-T as "the ability of a network or network portion to provide the functions related to communications between users"
- IETF as "a set of service requirements to be met by the network while transporting a flow"
- evaluated through the values of QoS parameters
 - delay
 - throughput
 - jitter
 - number of packets

<u>QoS Resource Management Mechanisms</u>

• layered QoS support

Existing QoS support mechanisms: QoS UMTS Networks

• <u>UMTS QoS support: 4 Traffic Classes</u>

- <u>Conversational (CO):</u>
 - low delay, low jitter, symmetric traffic, no buffering (speech, VoIP, video)
- <u>Streaming (ST):</u>
 - moderate delay, moderate jitter, asymmetric traffic, buffering allowed (video streaming, audio streaming)
- Interactive (IN):
 - moderate jitter, asymmetric traffic, buffering allowed, request response pattern (web browsing)
- Background (BK):
 - destination doesn't expect data within a certain time, preserve payload content, asymmetric traffic, buffering allowed (email, file downloading)

Existing QoS support mechanisms: QoS WiMAX Networks

• WiMAX QoS support: 5 Traffic Classes

<u>Unsolicited Grant Service (UGS)</u>

• supports delay sensitive application such as real time applications formed with fixed size of the transmitted packets

• Extended Real-time Polling Service (ertPS)

• sensitive application such as real time applications with very strict QoS requirements (i.e., Voice over IP with silence suppression)

• <u>Real-Time Polling Service (rtPS)</u>

• applications with less delay constraints, formed with variable size of the packets, sent at periodic intervals (i.e., video streaming)

• Non-real-time Polling Service (nrtPS)

- delay tolerant applications which require at least a minimum data transfer rate
- Best Effort (BE)
 - all types of applications which have minimum or no QoS requirements, served in the best way available (i.e. web browsing).

Existing QoS support mechanisms: QoS WLAN Networks

• WLAN QoS support: 4 Traffic Classes

- EDCA Enhanced Distributed Channel Access
- HCCA HCF Controlled Channel Access
- <u>Background (BK)</u>
 - non-time-critical and loss insensitive, but of lower priority than best effort
- Best-Effort (BE)
 - non-time-critical and loss insensitive
- Video (VI)
 - delay, jitter and packet loss sensitive
- Voice (VO)
 - time critical

Perspectives on QoS Resource Management: challenges

Intra-domain QoS support

- particular QoS mechanisms network services
 - prioritized, classified, scheduled and delivered

Inter-domain QoS support

- concern regarding the reliability of current QoS support mechanisms
 - supplementary service compatibilities must be provided

<u>Unified network architectures</u>

- service unification and variable network context
- multiple terminals, access and transport networks, and operators

<u>Scope</u>

- to bring the perspective of an end-to-end QoS support
 - based on knowing the service requests and the network capabilities

Perspectives on QoS Resource Management

Proposed solutions:

- clean slate / revolutionary approach
 - complete remodeling of the Internet architecture

Major problems:

- perspective of operators/service providers on radical changes in the network
- new legislative/normative agreements between service providers
- difficulty in testing/evaluation/validating new architectural elements
- pluralistic / evolutionary approach
 - gradual improvement of functionalities in the existing architecture
 - the adopted perspective

Profile-based QoS support: a possible solution

Profile-based QoS Support: a possible solution

Profile-based QoS support: a possible solution - SCOPE

• <u>Problem</u>:

• Interconnecting multiple technologies an efficient end-to-end QoS support cannot be guaranteed

• Existing QoS support:

- Designed for intra-domain QoS support
- Delivered services prioritized, classified, scheduled and delivered according to a particular QoS mechanisms

Proposed QoS Support:

- Designed for inter-domain QoS support
- Based on the use of QoS Profiles
- Determine an end-to-end QoS path
 - best accommodates specific application requirements to a particular network context

Profile-based QoS support: a possible solution - EVALUATION

Evaluation scenarios:

- The proposed QoS solution
 - implemented and evaluated through network simulations
 - validated on an experimental test-bed through network emulation

• Evaluation metrics:

- QoS parameters:
 - the total number of lost packets, the mean jitter and the average endto-end delay

• <u>Originality</u>:

- QoS support indicates the critical parameters
- Maps the required parameters into the specific QoS profiles
- Selects a convenient end-to-end QoS path in the network

Profile-based QoS support: a possible solution - MODELING

• <u>QoS Profiles</u>:

<u>QoS Requested Profile</u>:

- specific requirement of the <u>source</u> application
- specify the critical transmission parameter (i.e., delay or jitter)

• <u>QoS Path Profile</u>:

- includes the best end-to-end path determined by probing the network
- the cumulative value of the critical parameter measured on this path

QoS Available Profile:

- uses the selected path to reach the source (from the <u>destination</u>)
- marks the nodes and corresponding interfaces in order to set the endto-end transmission path

Profile-based QoS support: a possible solution - OBSERVATIONS

• <u>Notes</u>:

- The mechanism avoids the routing loops
 - selects only the interface providing the best QoS Path Profile
- Jitter and delay are cumulative values
 - the mechanism could not include the same node more than once
- Important aspect to solve:
 - the network probing process increases the traffic
 - time to determine an end-to-end path
 - managed by controlling the number of probes in a set

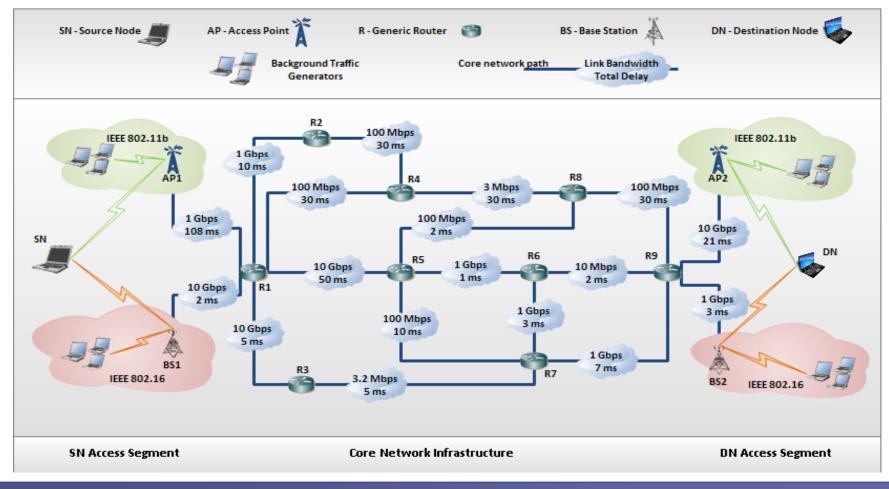
Profile-based QoS support: a possible solution

Profile-based QoS Support: a possible solution

Phase 1: Evaluation through simulations

Profile-based QoS support: a possible solution - SCENARIO DESCRIPTION

• <u>Evaluation tool and scenario description</u>:



Profile-based QoS support: a possible solution - TEST APPLICATION CONFIGRATION

• <u>Test application</u>:

- real-time applications
 - codecs transmitting equal packets at constant intervals of time
 - constant bit rate (CBR) generator
- Configuration parameters for the test application modeled by a CBR generator

Application	Packet size	Interval between	Total number of	Bit rate	Duration
type	(bytes)	packets (ms)	transmitted (kbps)		(s)
			packets		
CBR	1370	3.26	32448	3361	106

Profile-based QoS support: a possible solution - PERFORMANCE EVALUATION

• Evaluation criteria:

- Compare proposed QoS support performances with the ones of the existing QoS network support
 - best-effort (BE) and priority based traffic conditions
 - IP Precedence field to 5 (Network Layer)

Profile-based QoS support: a possible solution - SIMULATION RESULTS

• <u>Performances of the existing QoS support for the test application:</u>

	Routing protocol	OSPFv2	RIP	Bellman Ford	
BE	End-to-end path	SN-A	P1-R1-R4-R8-R9-AP2-DN		
	Average end-to-end delay (ms)	718.58	718.58	713.54	
	Average jitter (ms)	1.60	1.60	1.63	
	Packet loss (%)	29.24	29.24	29.31	
IP Precedence = 5	Routing protocol	OSPFv2	RIP	Bellman Ford	
	End-to-end path	SN-AP1-R1-R4-R8-R9-AP2-DN			
	Average end-to-end delay (ms)	624.45	624.45	624.41	
	Average jitter (ms)	1.34	1.34	1.34	
	Packet loss (%)	14.44	14.44	14.44	

Profile-based QoS support: a possible solution - OBSERVATIONS

• <u>Notes:</u>

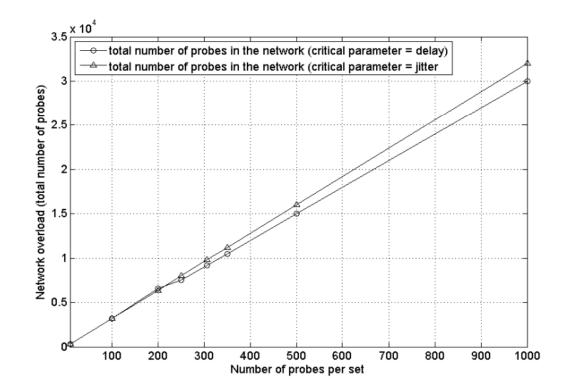
- Same path regardless of the used routing protocol
 - no correlation between the application requirements and the network selected path
- The average end-to-end delay and the packet loss exceed the maximal accepted values
 - existing network mechanisms cannot offer an appropriate QoS support for the test application

Profile-based QoS support: a possible solution - PERFORMANCE EVALUATION

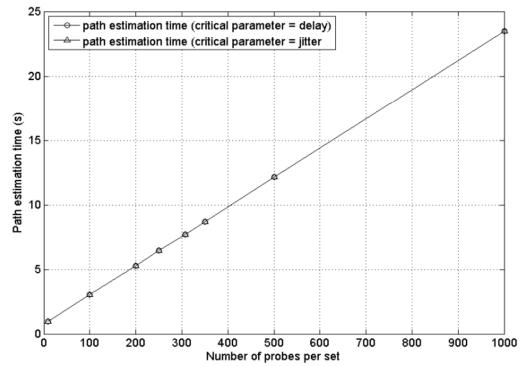
• <u>Performances of the profile-based QoS support for the test application</u>:

- a patch application and integrated in QualNet Developer 5.1
- probing the network
 - to identify a convenient end-to-end path according to the application requirements
 - considering application critical parameters
- the number of probes in a set determines
 - the network overload
 - the path estimation time
- <u>The question</u>: Which is the appropriate number of probes in a set?

- <u>Probing the network</u>:
 - The network overload when the critical parameter is set to delay or jitter

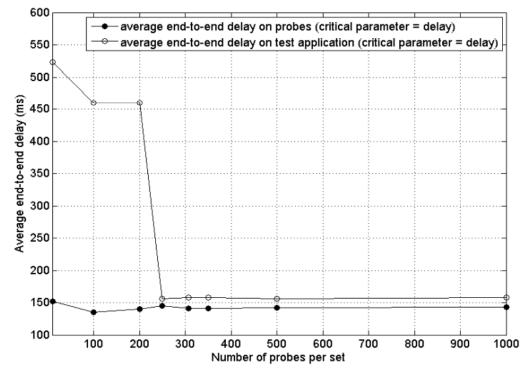


- <u>Probing the network</u>:
 - The path estimation time when the critical parameter is set to delay or jitter



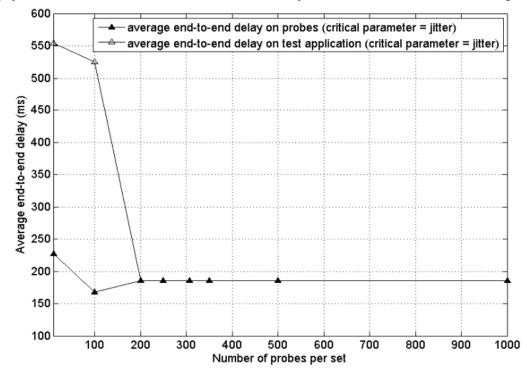
• <u>Comparative representation</u>:

• the **average end-to-end delay** on probes and the average end-to-end delay on test application when the critical parameter is set to **delay**



• <u>Comparative representation</u>:

• the **average end-to-end delay** on probes and the average end-to-end delay on test application when the critical parameter is set to **jitter**



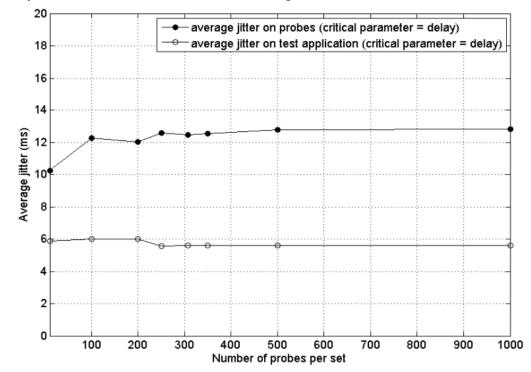
Profile-based QoS support: a possible solution - OBSERVATIONS

• <u>Notes</u>:

- For a reduced number of probes in a set
 - the **average end-to-end delay** estimated on probes does not accurately predict the behavior of the test application
- Increasing the number of probes per set
 - improvement of the prediction
 - from a certain point the probing process generates only additional network traffic

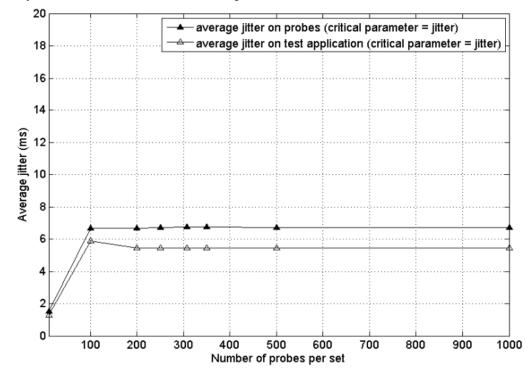
• <u>Comparative representation</u>:

• the **average jitter** on probes and the average jitter on test application when the critical parameter is set to **delay**



• <u>Comparative representation</u>:

• the **average jitter** on probes and the average jitter on test application when the critical parameter is set to **jitter**



Profile-based QoS support: a possible solution - OBSERVATIONS

• <u>Notes</u>:

- A reduced number of probes in a set
 - apparently better predicts the behavior of the test application
 - the corresponding end-to-end selected paths the transmission experiences an important packet loss (see Table in next slide)
- A large number of probes per set
 - determine alternative network paths
 - similar average jitter values but with no packet losses

Profile-based QoS support: a possible solution - SIMULATION RESULTS

• <u>Selected paths and packet loss for different sets of probes</u>:

Critical parameter = delay	Number of probes in a set	10	100	200	300	500	1000
	Selected end-to- end path (hop number)	SN- AP1 -R1- R3-R7-R6- R9-BS2-DN	SN- BS1 -R1- R3-R7-R6- R9-BS2-DN	SN-BS1-R1- R3-R7-R6- R9-BS2-DN	SN-BS1-R1- R5 -R6-R9-BS2-DN		
	Packet loss (%)	8.99	9.11	9.10	0	0	0
Critical parameter = jitter	Number of probes in a set	10	100	200	300	500	1000
	Selected end-to- end path (hop number)	SN- BS1 -R1- R3-R7-R9- AP2 -DN	SN-AP1-R1- R3- R7 -R9- BS2 -DN	SN-AP1-R1- R5 -R6-R9- BS2-DN	SN-AP1-R1-R5-R6-R9-BS2-DN		
	Packet loss (%)	9.17	8.99	0	0	0	0

Profile-based QoS support: a possible solution - OBSERVATIONS

• <u>Notes</u>:

- The end-to-end path changes with the number of probes per set
- A reduced number of probes
 - do not accurately predict the behavior of the test application
 - the average end-to-end delay prediction is too optimistic
 - there are packet losses on these indicated paths
- A large number of probes per set
 - the path estimation time and network loading are not feasible
 - determined path remains the same and no packet loss occurs

- <u>The question</u>: Which is the appropriate number of probes in a set?
- <u>The role of the probes in a set</u>:
 - number of probes per set should guarantees
 - the selection of the end-to-end path
 - best average delay or jitter estimation
 - no packet loss
- The answer ...
 - given by the test application packet rate

[Number of probes in a set] = $\frac{1}{\text{Interval between packets (s)}}$

Profile-based QoS support: a possible solution - SIMULATION RESULTS

• <u>Performances of the profile-based QoS support for the test application:</u>

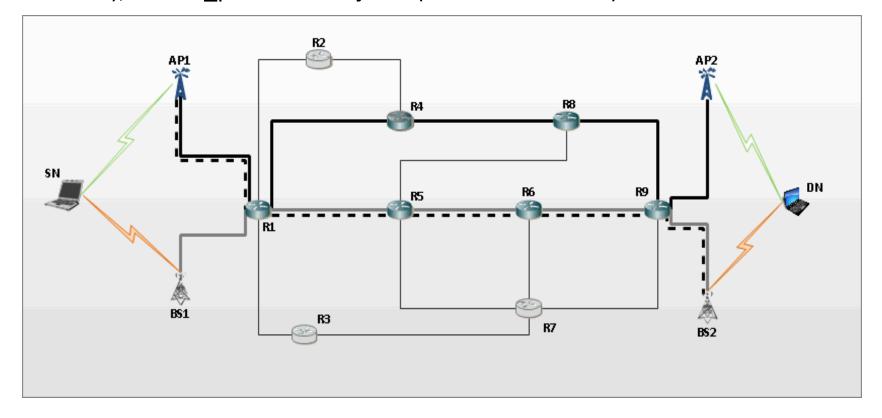
	End-to-end path	SN- AP1 -R1-R4-R8-R9- AP2 -DN		
Existing QoS support	Average end-to-end delay (ms)	624.45		
IP Precedence =5	Average jitter (ms)	1.34		
	Packet loss (%)	14.44		
Droposod Oos support	End-to-end path	SN- BS1 -R1- R5-R6- R9- BS2 -DN		
Proposed QoS support	Average end-to-end delay (ms)	158.41		
Critical parameter = delay	Average jitter (ms)	5.60		
	Packet loss (%)	0		
Proposed QoS support	End-to-end path	SN- AP1 -R1-R5-R6-R9- BS2 -DN		
Critical parameter =	Average end-to-end delay (ms)	185.69		
·	Average jitter (ms)	5.45		
jitter	Packet loss (%)	0		

• The end-to-end path changes with the **critical_parameter**

Profile-based QoS support: a possible solution - NETWORK PATHS

• <u>Selected end-to-end network paths</u>:

 existing QoS support (solid black line); critical_parameter = delay (solid gray line); critical_parameter = jitter (dashed black line)



Profile-based QoS support: a possible solution

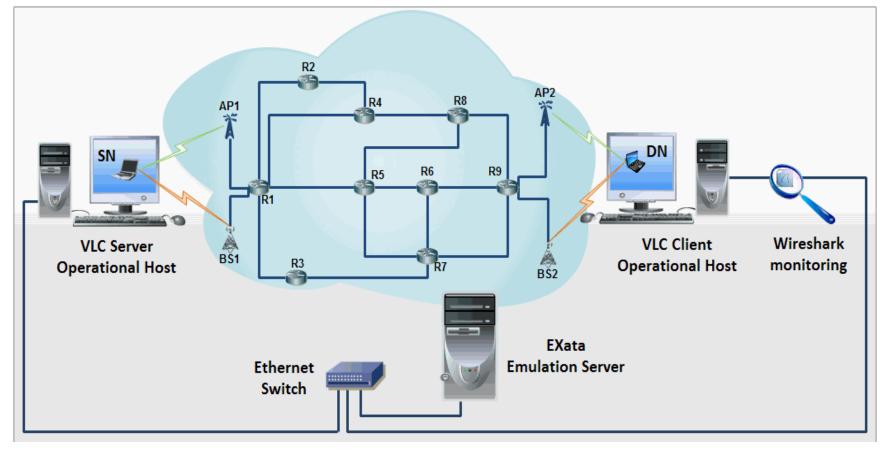
Profile-based QoS Support: a possible solution

Phase 2: Validation trough emulation

Profile-based QoS support: a possible solution – EXPERIMENTAL SETUP

• <u>Laboratory test-bed</u>:

• real network in real-time using real applications (EXata, VLC and Wireshark)



Profile-based QoS support: a possible solution - TEST APPLICATION CONFIGRATION

• <u>Test application</u>:

- VLC media player
 - replace the CBR traffic generator
- settings of the video test file running on the VLC server
 - CBR test application (simulation) ⇔ characteristics of the video streaming (emulation)
 - total number of sent packets, packet size and sequence duration the same for both test application and video stream

Application	Container	Resolution	File size	Frame	Bit rate	Duration (s)
type		(pixels)	(MB)	rate (fps)	(kbps)	
Video	AVI	1280x544	39.2	23.976	3094	106

Profile-based QoS support: a possible solution - PERFORMANCE EVALUATION

• Evaluation metrics:

- Wireshark
 - total number of transmitted packets
 - packet loss
 - mean jitter
- average end-to-end delay not measured
 - the clocks of the two operational hosts were not synchronized with the EXata emulation server

• Evaluation analysis:

- Compare the existing QoS support and the proposed QoS support
 - critical parameters = delay and jitter

Profile-based QoS support: a possible solution - EXPERIMENTAL RESULTS

• <u>Video streaming performances on the experimental test-bed</u>:

	Existing QoS Support	Critical parameter = delay	Critical parameter = jitter			
Total number	22449					
of sent packets	32448					
Packet size	1370					
(bytes)						
Selected end-						
to-end path	SN-AP1-R1-R4-R8-R9-AP2-DN	SN-BS1-R1-R5-R6-R9-BS2-DN	SN-AP1-R1-R5-R6-R9-BS2-DN			
(hop number)						
Packet loss	55.69	12.26	11.6			
ratio (%)	55.09	12.20				
Mean jitter	4.77	6.30	5.73			
(ms)	4.77	0.50				

Profile-based QoS support: a possible solution - OBSERVATIONS

• <u>Notes</u>:

- EXata real network interfaces
 - larger packet loss and mean jitter than the ones obtained in the simulations
- Profile-based QoS support
 - offers the best performances even for the real video transmission
 - selects an end-to-end path that meets the application requirements considering its critical parameter
- <u>Problem</u>: experimental results indicate unacceptable packet loss!
- <u>Solution</u>: application reconfiguration

Profile-based QoS support: a possible solution

Profile-based QoS Support: a possible solution

Phase 3: Reconfiguration of the test application

• <u>Test application parameters</u>:

- reconfigured parameters for the test application
- decrease the CBR traffic generator bit rate
 - the interval between packets was increased

Application	Packet size	Interval between packets	Total number of	Bit rate	Duration (s)
type	(bytes)	(ms)	transmitted packets	(kbps)	
CBR	1370	6.09	17385	17975	106

• <u>Notes</u>:

- **<u>Network probing</u>**: total number of probes per set is 165
- <u>Scope</u>: to reduce the packet loss

• <u>Simulation results - existing QoS support</u>:

	Routing protocol	OSPFv2	RIP	Bellman Ford
	End-to-end path (hop number)	SN-AP1-R1-R4-R8-R9-AP2-DN		
BE	Average end-to-end delay (ms)	704.17	704.17	704.51
	Average jitter (ms)	2.67	2.67	2.72
	Packet loss (%)	15.31	15.31	15.61
	Routing protocol	OSPFv2	RIP	Bellman Ford
	End-to-end path (hop number)	SN-AP1-R1-R4-R8-R9-AP2-DN		
IP Precedence =5	Average end-to-end delay (ms)	227.85	227.85	227.9
	Average jitter (ms)	2.04	2.04	2.04
	Packet loss (%)	0	0	0

- average end-to-end delay and the packet loss were reduced
- selected end-to-end path remains the same regardless of the changes
- existing QoS support is insensitive to the application characteristics

• <u>Simulation results - proposed QoS support</u>:

	Critical parameter = delay	Critical parameter = jitter		
Number of probes per set	165			
Total number of probes in the network	5280			
Path estimation time (s)	e (s) 7.67			
Selected end-to-end path (hop number)	SN- BS1 -R1-R3-R7- R6 -R9-BS2-DN	SN- AP1 -R1-R3-R7-R9-BS2-DN		
Average end-to-end delay (ms)	122.64	152.13		
Average jitter (ms)	9.2	8.46		
Packet loss (%)	0	0		

- <u>new end-to-end paths selected</u> imposed by the **critical_parameter**
 - low average end-to-end delay
 - no packet loss

• Video application parameters on the experimental test-bed:

• transrated the video test application

Application type	Container	Resolution	File size	Frame rate	Bit rate	Duration (s)
		(pixels)	(MB)	(fps)	(kbps)	
Video	AVI	1280x544	20.7	23.976	1633	106

• <u>Experimental results</u>:

	Existing QoS Support	Critical parameter = delay	Critical parameter = jitter		
Total number of	17385				
sent packets					
Packet size	1370				
(bytes)					
Selected end-to-					
end path (hop	SN-AP1-R1-R4-R8-R9-AP2-DN	SN-BS1-R1-R3-R7-R6-R9-BS2-DN	SN-AP1-R1-R3-R7-R9-BS2-DN		
number)					
Packet loss ratio	26.12	8.25	8 02		
(%)	36.12	8.25	8.02		
Mean jitter (ms)	5.85	9.64	8.23		

 profile-based QoS support provides considerable improvements in terms of packet loss

Conclusions

• Propose a profile-based QoS support

- <u>Scope</u>: to improves the resource management in a scenario unifying different network technologies
- <u>Design</u>: developed as a patch application
- <u>Performances</u>: evaluated through simulation and validated trough emulation on a laboratory network platform
- <u>Specific elements</u>: QoS profiles, set of probes, critical parameters
- <u>Results</u>: better performances in terms of average end-to-end delay and number of lost packets
- <u>Simulation tool</u>: QualNet Developer 5.1
- <u>Emulation platform</u>: EXata 2.2

Limitations and discussions

- The probes are used to perform measurements and network monitoring
 - the probing process is triggered only once before running the application
 - periodic probing is needed
- An adaptation process at the application level would improve the performances
 - decreasing the application bit rate proved to be a possible solution
- Path selection based only on the evaluation of one critical parameter
 - a comprehensive decision requires a composite metric

This presentation was supported by the project "Development and support of multidisciplinary postdoctoral programmes in major technical areas of national strategy of Research - Development - Innovation" 4D-POSTDOC, contract no. POSDRU/89/1.5/S/52603, project co-funded by the European Social Fund through Sectoral Operational Programme Human Resources Development 2007-2013. The logistics costs of the work (research infrastructure) were supported PN II-RU research grant PD184/2010, supported by CNCSIS-UEFISCSU.

<u>Thanks</u>

Thanks for Your Attention!

Emanuel PUSCHITA

Emanuel.Puschita@com.utcluj.ro

Faculty of Electronics, Communications and Information Technology